0

-1

-2

2011-2012

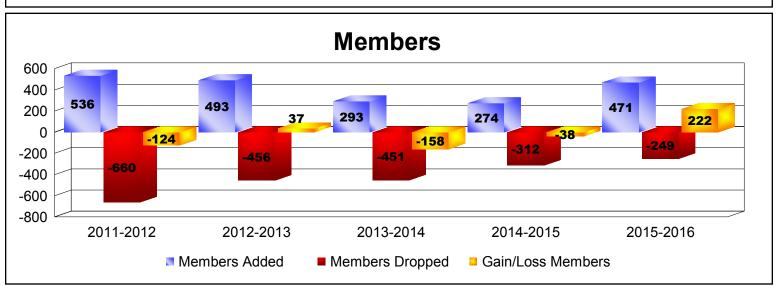
Year	New Clubs	Dropped Clubs	Gain/ Loss Clubs	New Members	Charter Members	Reinstate Members	Transfer Members	Total Member Added	Total Members Dropped	Gain/ Loss Members
2011-2012	1	0	1	420	30	70	16	536	-660	-124
2012-2013	3	0	3	293	101	94	5	493	-456	37
2013-2014	1	-2	-1	214	36	33	10	293	-451	-158
2014-2015	1	-1	0	172	42	56	4	274	-312	-38
2015-2016	1	0	1	369	49	44	9	471	-249	222
Average	1	-1	1	294	52	59	9	413	-426	-12
Clubs										
3										
			3	3			_			

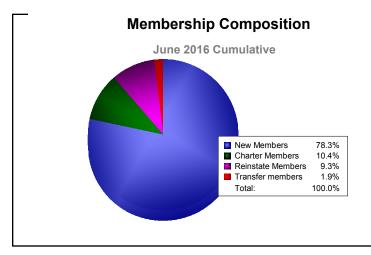
-1

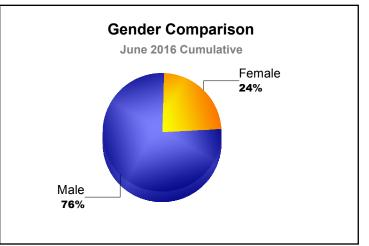
Dropped Clubs Gain/Loss Clubs

-2

2013-2014







0

2015-2016

2014-2015

0

2012-2013

New Clubs